

Aditi Gupta Economist

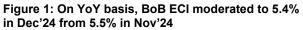
# Inflation expected to moderate

In Dec'24, BoB ECI witnessed a significant correction on a sequential basis and declined by 0.5%. On a YoY basis, there was a marginal correction due to base effect. Sequentially, we see a sharp correction in prices of vegetables, i.e. tomato, onion and potato. This is likely to get reflected in the CPI print for Dec'24. We expect CPI to moderate to 5% in Dec'24 from 5.5% in No'24. The outlook on inflation looks positive as prices of tomato, onion and potato witnessing even further correction. In fact, prices of prices of these products has declined in the range of 9.8%-22.7% in Jan'25 (1-5 Jan'25). With mandi arrivals picking up, prices are expected to moderate further in the coming months. Global edible oil prices have also stabilized and are likely to see some correction. Further, abundant domestic supply is likely to keep cereals and pulses inflation continued. However, pressure can emanate from the rapid depreciation in the domestic exchange rate which can lead to higher imported inflation.

To get an idea about the calculation of the index, refer to our previous edition of BoB ECI.

# Price picture using BoB Essential Commodity Index:

- BoB ECI showed softening price pressures in Dec'24. On YoY basis, it moderated to 5.4% from 5.5% in Nov'24. Out of the 20 commodities in the index, 12 commodities noted inflation below 4%. Amongst major categories, softening prices of vegetables, especially tomato and onion contributed majorly to the moderation in inflation. Notably, onion prices declined for the second straight month in Dec'24. Similarly, tomato prices moderated to 22.4% after increasing by 33.7% in Nov'24. On the other hand, prices of potato and edible oils accelerated reflecting a negative base effect. While potato prices rose by over 50% in Dec'24, price increase in edible oils categories for items such as mustard and sunflower oil was over 23%.
- On a sequential basis, BoB ECI saw a sharp correction with the index declining by 0.5% in Dec'24. This followed a 0.4% increase in Nov'24. On a sequential basis, prices of all TOP vegetables (tomato, onion and potato) declined, with tomato and onion leading with a fall of 12.8% and 11.9% respectively. The decline in potato prices was much more muted at 2.4%. However, a pickup in mandi arrivals of TOP vegetables suggests that prices are likely to see further correction in the coming days. Even for edible oils, there is some correction in prices on a MoM basis. In fact, prices of mustard oils have declined in Dec'24, while for sunflower oil there has been a significant correction from 6.6% in Nov'24 to 3.4% in Dec'24.
- In Jan'25 (1-3 Jan'25), BoB ECI has declined further by 1.5% suggesting a further correction in price pressures even this month.



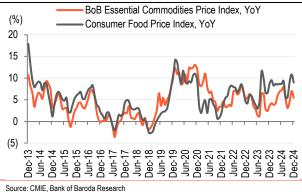
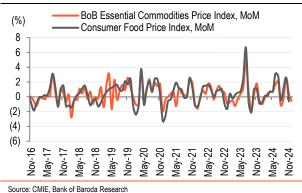


Figure 2: On MoM basis, it edged down by 0.4% in Nov'24 from 2.5% seen in Oct'24



## Table 1. Price moderation is seen in major items

Retail Price of major essential commodities (% YOY)	Wts in CPI	Apr-24	May-24	Jun-24	Jul-24	Aug-24	Sep-24	Oct-24	Nov-24	Dec-24
Milk	6.4	3.5	3.0	2.6	2.8	2.1	0.9	0.5	0.5	0.9
Rice	4.4	13.8	13.5	12.8	9.1	5.1	2.6	1.9	1.2	-0.5
Atta (Wheat)	2.6	4.7	4.7	4.6	2.9	1.7	1.4	2.5	2.5	3.0
Mustard oil (Packed)	1.3	-11.5	-9.0	-3.3	-2.0	-0.8	3.8	17.2	20.9	23.0
Sugar	1.1	5.7	5.2	4.9	4.2	3.7	2.8	2.0	0.7	0.0
Tea loose	1.0	1.3	1.8	0.7	-0.2	-3.3	-4.1	-3.7	-3.5	-3.2
Potato	1.0	38.9	41.7	45.8	55.1	53.1	49.4	50.2	49.2	52.3
Tur/Arhar dal	0.8	29.7	30.2	27.0	24.6	19.8	12.0	7.4	4.0	2.5
Soya oil (Packed)	0.7	-11.3	-9.2	-6.8	-6.1	-7.5	-3.1	9.3	14.4	16.2
Sunflower oil (Packed)	0.7	-16.6	-13.7	-9.5	-8.4	-6.6	-2.5	11.9	19.7	23.8
Onion	0.6	41.4	43.4	57.9	64.9	50.3	53.0	44.0	-4.4	-1.2
Tomato	0.6	40.4	38.7	28.3	-40.0	-50.0	16.6	115.2	33.7	22.4
Urad dal	0.3	15.0	14.7	13.8	11.9	8.9	6.1	4.9	2.1	0.8
Moong dal	0.3	9.9	9.0	8.7	7.1	4.5	1.6	0.3	-0.6	-1.9
Masoor dal	0.3	0.5	1.0	2.5	1.5	-2.0	-4.3	-4.8	-4.3	-5.0
Groundnut oil (Packed)	0.3	0.3	-0.4	-0.8	-1.6	-3.8	-4.4	-0.4	1.0	1.0
Salt pack	0.2	2.7	2.3	2.7	2.3	-0.4	-1.3	-1.3	-0.9	-1.3
Gram dal	0.1	14.5	14.9	17.6	18.9	17.1	15.0	14.5	14.0	12.6
Vanaspati (Packed)	0.1	-5.1	-4.5	-3.7	-2.9	-4.5	-2.5	7.2	12.7	15.8
Gur	0.1	8.5	7.9	7.2	6.8	5.6	3.6	3.9	3.9	4.2

Source: CMIE, Bank of Baroda Research | Note: Figures in red indicate price change of over 6%

## So where is CPI print headed?

Based on this we expect CPI inflation at 5% in Dec'24. This will take the Q3 average to 5.6%, marginally lower than RBI's estimate of 5.7%. The outlook on inflation seems favourable as high frequency price data for Jan'25 indicates that the trend of correction in prices has set in. In fact, prices of tomato, onion and potatoes have declined by 22.7%, 16.3% and 9.8% respectively in Jan'25 (1-5 Jan'25), which bodes well for the food inflation trajectory. This in turn reflects a pickup in mandi arrivals. In fact, mandi arrivals for tomato, onion and potato have increased by 36.8%, 20.1% and 15.3% respectively in Dec'24 on a YoY basis. Prices of pulses and cereals too have remained lower, which is positive for the inflation outlook. Globally, edible oil prices are likely to have peaked and some correction seems inevitable, which should also be reflected in domestic prices going ahead. This suggests that the inflation trajectory is likely to evolve broadly in line with RBI's estimates. However, the rupee depreciation can lead to imported inflation which can manifest itself into higher core inflation. Further, disruptions to global trade due to higher US protectionism can also lead to higher global commodity prices which also remains a key risk.

## **Disclaimer**

The views expressed in this research note are personal views of the author(s) and do not necessarily reflect the views of Bank of Baroda. Nothing contained in this publication shall constitute or be deemed to constitute an offer to sell/ purchase or as an invitation or solicitation to do so for any securities of any entity. Bank of Baroda and/ or its Affiliates and its subsidiaries make no representation as to the accuracy; completeness or reliability of any information contained herein or otherwise provided and hereby disclaim any liability with regard to the same. Bank of Baroda Group or its officers, employees, personnel, directors may be associated in a commercial or personal capacity or may have a commercial interest including as proprietary traders in or with the securities and/ or companies or issues or matters as contained in this publication and such commercial capacity or interest whether or not differing with or conflicting with this publication, shall not make or render Bank of Baroda Group liable in any manner whatsoever & Bank of Baroda Group or any of its officers, employees, personnel, directors shall not be liable for any loss, damage, liability whatsoever for any direct or indirect loss arising from the use or access of any information that may be displayed in this publication from time to time.

Visit us at www.bankofbaroda.com



For further details about this publication, please contact:

Economics Research Department Bank of Baroda chief.economist@bankofbaroda.com